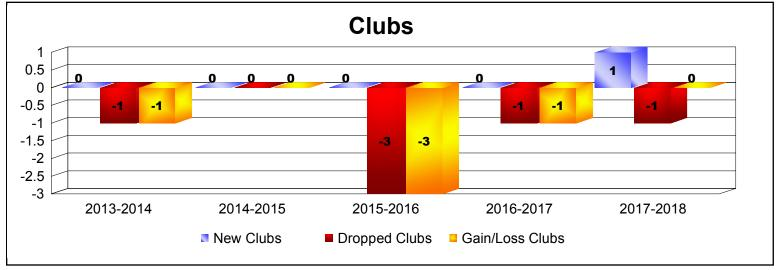
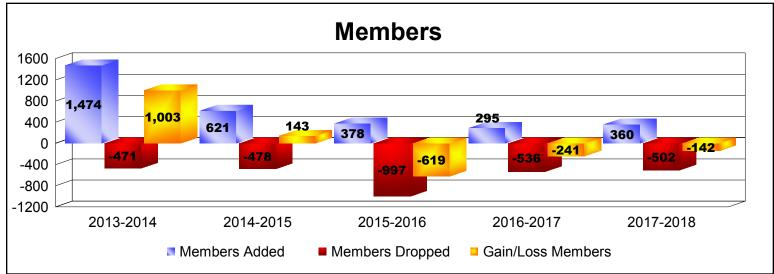
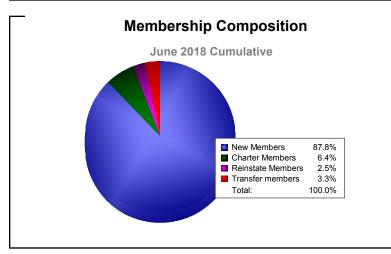
District 334 B

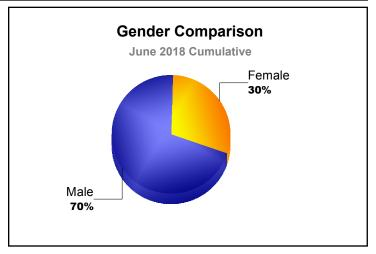
As of June 2018 Cumulative

Year	New Clubs	Dropped Clubs	Gain/ Loss Clubs	New Members	Charter Members	Reinstate Members	Transfer Members	Total Member Added	Total Members Dropped	Gain/ Loss Members
2013-2014	0	-1	-1	1435	0	32	7	1474	-471	1003
2014-2015	0	0	0	600	0	12	9	621	-478	143
2015-2016	0	-3	-3	367	1	5	5	378	-997	-619
2016-2017	0	-1	-1	261	0	21	13	295	-536	-241
2017-2018	1	-1	0	316	23	9	12	360	-502	-142
Average	0	-1	-1	596	5	16	9	626	-597	29









MBR0065 Page 1 of 1 8/27/2018 9:23:45AM